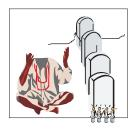
Let us Learn the Quraan

The Book of People















WRITTEN BY

ABOO IBRAAHEEM HAROON BIN SAAJIDUR-RAHMAAN

أبو إبراهيم هارون بن ساجد الرحمان

Helping your child



The activities in this book should be enjoyed by your child and yourself.

Try to find a quiet place to work.



Always give your child lots of encouragement and praise.

My name:____








Muslim



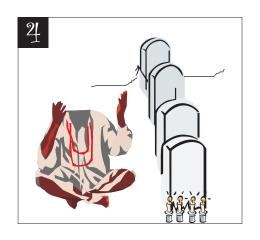


One who does good deeds





Scholar





One who sets up partners with Allaah in worship



ساحر

Magician



كذاب

Great liar

Page 3

Exercise 1:

Draw a line to join the picture with the Arabic word.



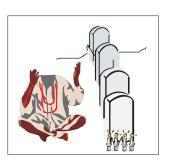








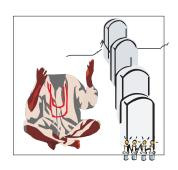




ساحرا

Exercise 2:

Do you know what letter is missing from the beginning of these words?





















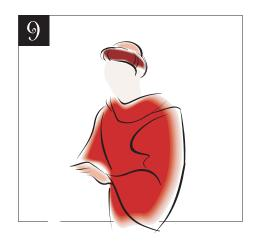


Rabbi






Priest






Monk





King





Free person



عبد

Slave

Exercise 3:.

Draw a line to join the picture with the Arabic word.


















Exercise 4:

Do you know what letter is missing from the beginning of these words?






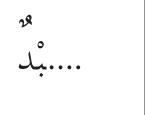
















Thief



هَمّازٌ


Slanderer



عیه مه

Sinful





Sick





Blind



بصير

Sighted

Page 11

Exercise 5:.

Draw a line to join the picture with the Arabic word.
















أعمى

Exercise 6:

Do you know what letter is missing from the beginning of these words?















....مَّازُّ



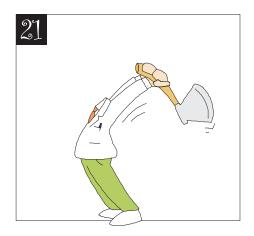


Deaf



سميع

Hearing



م هره م

Mad



رسً مع

Builder



ه م مَظلُوم

Oppressed



شاعر

Poet

Exercise 7:.

Draw a line to join the picture with the Arabic word.















مَجنون

Exercise 8:


Do you know what letter is missing from the beginning of these words?















....تّاء





Caller



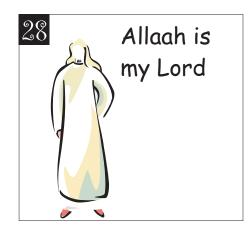
خاسر الم


Loser




هر بر مبذر

Waster



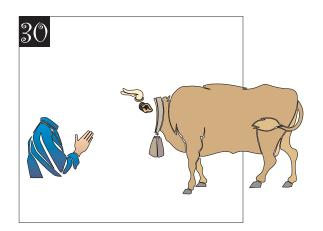


Man of truth



متكبر

Proud



مهم .

Foolish

Exercise 9:.

Draw a line to join the picture with the Arabic word.



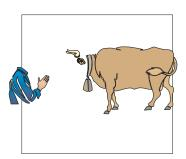








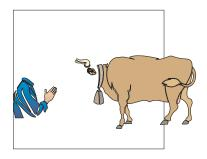





مُبَدُّرٌ


Exercise 10:

Do you know what letter is missing from the beginning of these words?
























Rich



فقير فقير

A poor and needy person



ظالم

Oppresso<u>r</u>

Page 22





A person who prevents



هر سه مبشر

A person who gives good news



نَذيرٌ

A person who warns the people


Page 23

Exercise 11:.

Draw a line to join the picture with the Arabic word.












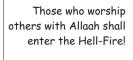








Exercise 12:

Do you know what letter is missing from the beginning of these words?




















Let us learn the Qur'aan

We want you and your children to enjoy learning with us. If you have any comments, please contact us. Your views mean a lot to us.

Email address: haroonbooks@gmail.com

ISLAMIC WEBSITES:

KNOWLEDGE BASE

salafipublications.com troid.org bakkah.net fatwaislam.com masjiduthaymeen.org al-athariyyah.com sunnahpublishing.net therighteouspath.com

DISCUSSION

salafitalk.net

SCHOLARS

albani.co.uk binbaz.co.uk binuthaymin.co.uk fawzan.co.uk rabee.co.uk muqbil.co.uk ubayd.co.uk

REFERENCE

thenoblequran.com sahihalbukhari.com sahihmuslim.com

ARABIC

binbaz.org.sa binothaimeen.com rabee.net sahab.net

AUDIO

salafiaudio.com salaficast.net troid audio

KIDS

islam4kids.com salafischool.com al-miftaah.com

ONLINE STORES

salafibookstore.com troid store